# Working Paper No. 134. March 2014

# The Euro Crisis and Swedish GDP Growth – A Study of Spillovers

By Pär Österholm and Pär Stockhammar



National Institute of Economic Research



## The Euro Crisis and Swedish GDP Growth – A Study of Spillovers

Pär Österholm\* and Pär Stockhammar#

March 2014

A National Institute of Economic Research, Box 3116, 103 62 Stockholm, Sweden e-mail: <u>par.osterholm@konj.se</u> Phone: +46 8 453 59 48

<sup>#</sup> National Institute of Economic Research, Box 3116, 103 62 Stockholm, Sweden

e-mail: par.stockhammar@konj.se Phone: +46 8 453 5910

**NIER** prepares analyses and forecasts of the Swedish and international economy and conducts related research. **NIER** is a government agency accountable to the Ministry of Finance and is financed largely by Swedish government funds. Like other government agencies, **NIER** has an independent status and is responsible for the assessments that it publishes.

The **Working Paper** series consists of publications of research reports and other detailed analyses. The reports may concern macroeconomic issues related to the forecasts of the institute, research in environmental economics, or problems of economic and statistical methods. Some of these reports are published in their final form in this series, whereas others are previews of articles that are subsequently published in international scholarly journals under the heading of **Reprints**.

Reports in both of these series can be ordered free of charge. Most publications can also be downloaded directly from <u>the NIER website</u>.

#### Abstract

In this paper, a Bayesian VAR model is used to study the effects of euro area shocks on GDP growth in the small open economy of Sweden. A novel feature is that the new policy uncertainty index of Baker et al. (2013) is introduced in the model. The model behaves well in terms of reasonable impulse response functions. The specific effects of the euro crisis are investigated through a historical decomposition which shows that shocks to euro area GDP growth have been a reasonably important factor for Swedish GDP growth, supporting it during 2010 and holding it back thereafter. Generally, shocks to policy uncertainty have held back Swedish GDP growth during the euro crises.

#### JEL classification code: C32, F43

Keywords: Small open economy, Bayesian VAR, Policy uncertainty index

### Sammanfattning

I denna studie används en bayesiansk VAR-modell för att studera effekterna av störningar i euroområdet på den svenska ekonomin. Ett nytt inslag är att det nyligen utvecklade policyosäkerhetsindexet (Baker *et al.*, 2013) används i modellen. Den skattade modellen har rimliga impulsresponsfunktioner. Eurokrisens specifika effekter undersöks genom en historisk dekomponering. Denna visar att störningar till BNP-tillväxten i euroområdet har varit en relativt viktig faktor för svensk BNP-tillväxt; under 2010 gav den stöd åt svensk BNP-tillväxt och därefter har den verkat återhållande. Generellt sett har störningar till policyosäkerheten hållit tillbaka svensk BNP-tillväxt under eurokrisen.

## Contents

1. Introduction	7
2. Empirical analysis	7
3. Empirical analysis	8
4. Conclusions	9
References	11
Appendix	12

#### 1. Introduction

The debt crisis in the euro area which followed upon the global financial crisis in 2008 has, needless to say, caused hardship in several parts of the euro area. The extreme level of the unemployment rate in both Greece and Spain – which in both countries was more than 25 percent in late 2013 – constitutes just one example. However, in an economically and financially integrated world, it is reasonable to suspect that the euro crisis has had effects also outside the euro area, especially for small open economies such as Sweden. Exports are roughly 50 percent of Swedish GDP and more than 35 percent (in 2012) of these were directed to the euro area. Thus, developments in the euro area are of crucial importance to the Swedish economy.

The purpose of this paper is to empirically investigate how the euro area crisis has affected Swedish GDP growth. This is done using a Bayesian VAR (BVAR) model in which we include euro area GDP growth, the new policy uncertainty index of Baker *et al.* (2013) and the high yield bond spread. Important domestic factors are also controlled for. A historical decomposition of the period 2010Q2 to 2013Q2 using the methodology of Adolfson *et al.* (2007) is conducted. We accordingly contribute to a fairly large and diverse literature on spillovers between countries and/or regions.<sup>1</sup>

#### 2. Empirical analysis

Using data from 1998Q1 to 2013Q2, we estimate the BVAR model

$$\mathbf{G}(L)(\mathbf{x}_t - \boldsymbol{\mu}) = \boldsymbol{\eta}_t, \tag{1}$$

where  $\mathbf{G}(L) = \mathbf{I} - \mathbf{G}_1 L - \dots - \mathbf{G}_m L^m$  is a lag polynomial of order *m*,  $\mathbf{x}_t$  is an *n*x1 vector of stationary variables,  $\boldsymbol{\mu}$  is an *n*x1 vector describing the steady-state values of the variables in the system and  $\boldsymbol{\eta}_t$  is an *n*x1 vector of *iid* error terms fulfilling  $E(\boldsymbol{\eta}_t) = \mathbf{0}$  and  $E(\boldsymbol{\eta}_t \boldsymbol{\eta}'_t) = \boldsymbol{\Sigma}$ .<sup>2</sup> The model contains the corresponding variables to those used by Österholm (2010) – where spillovers from the United States to Sweden were investigated – but is here augmented by the policy uncertainty index of Baker *et al.* (2013). Hence,

$$\mathbf{x}_{t} = \begin{pmatrix} y_{t}^{ea} & p_{t}^{ea} & HY_{t}^{ea} & y_{t} & CC_{t} & BC_{t} & FCI_{t} \end{pmatrix}',$$
(2)

<sup>&</sup>lt;sup>1</sup> See, for example, Pesaran *et al.* (2004), Galvão *et al.* (2007), Österholm and Zettelmeyer (2008), Bagliano and Morana (2010), Bayoumi and Swiston (2009) and Erten (2012).

<sup>&</sup>lt;sup>2</sup> This mean-adjusted specification was developed by Villani (2009).

where  $y_t^{ea}$  is the percentage change in seasonally adjusted euro area real GDP,  $p_t^{ea}$  is the European policy uncertainty index and  $HY_t^{ea}$  the high yield corporate bond spread in the euro area.<sup>3,4</sup> The Swedish variables included are the following:  $y_t$  is the percentage change in real GDP,  $CC_t$  is a consumer confidence measure based on the *Economic Tendency Survey* conducted by the National Institute of Economic Research and  $BC_t$  is a confidence indicator for the manufacturing industry based on the same survey. Finally,  $FCI_t$  is a financial conditions index for Sweden. Data are shown in Figure A1 in the Appendix.

The priors on the parameters of the model follow those in Villani (2009). The prior on  $\Sigma$  is given by  $p(\Sigma) \propto |\Sigma|^{-(n+1)/2}$  and the prior on  $vec(\mathbf{G})$ , where  $\mathbf{G} = (\mathbf{G}_1 \dots \mathbf{G}_m)'$ , is given by  $vec(\mathbf{G}) \sim N_{mn^2}(\mathbf{\theta}_{\mathbf{G}}, \mathbf{\Omega}_{\mathbf{G}})$ . Finally, the prior on  $\boldsymbol{\mu}$  is given by  $\boldsymbol{\mu} \sim N_n(\mathbf{\theta}_{\boldsymbol{\mu}}, \mathbf{\Omega}_{\boldsymbol{\mu}})$ .<sup>5</sup> The hyperparameters of the model follow the literature.<sup>6</sup> The euro area is modelled as block exogenous with respect to Sweden. This block exogeneity is achieved with a hyperparameter which shrinks the parameters on the Swedish variables in the euro area equations to zero; see Villani and Warne (2003) for details. Finally, the lag length is set to m = 4.

#### 3. Empirical analysis

Impulse response functions are given in Figure A2 in the Appendix and show that the model behaves well in general;<sup>7</sup> they are almost exclusively in line with what we would expect based on economic theory. We accordingly note that shocks to euro area GDP growth have a positive effect on Swedish GDP growth whereas shocks to policy uncertainty or the high yield bond spread have a negative ef-

<sup>&</sup>lt;sup>3</sup> The European policy uncertainty index is based on data from France, Italy, Germany, Spain and the United Kingdom. The United Kingdom is obviously not part of the euro area but we argue that the index shold serve well as a proxy for euro area policy uncertainty given the relative weights.

<sup>&</sup>lt;sup>4</sup> The high-yield bond spread is sometimes interpreted as reflecting risk appetite; see, for example, Levy Yeyati and González Rozada (2005) and Österholm and Zettelmeyer (2008). It has also been shown to have predictive power for the real economy; see, for example, Mody and Taylor (2003).

 $<sup>^{5}</sup>$  The priors for  $\mu$  are given in detail in Table A1 in the Appendix. Priors for all variables except the policy uncertainty index follow those in Österholm (2010). For the policy uncertainty index, the prior mean is chosen to be 100. This is based on the fact that Baker *et al.* (2013) normalise the index to have a mean of 100 prior to 2011.

<sup>&</sup>lt;sup>6</sup> See, for example, Doan (1992) and Villani (2009). The overall tightness is set to 0.2, the cross-variable tightness to 0.5 and we employ a lag decay parameter of 1.

 $<sup>^7</sup>$  The impulse response functions are based on a Cholesky decomposition of the covariance matrix with the ordering of the variables given by equation (2).

fect. For instance, a one standard deviation shock to the euro area policy uncertainty index has a maximum effect of around minus 0.1 percent on Swedish GDP growth after one quarter.

In order to assess the importance of the euro area crisis for Swedish GDP growth, we conduct a historical decomposition of the period 2010Q2 to 2013Q2.<sup>8</sup> This is performed using the approach of Adolfson *et al.* (2007). The starting point of this is a comparison between the endogenous forecast generated at a particular point in time and the actual outcome; seeing that the discrepancy between the two is due to shocks that hit the system, we can use the shocks that the model have identified to illustrate the causes of the economy's development.

Results from this exercise are shown in Figure A3 in the Appendix where each panel shows the endogenous forecast, the actual growth rate for Swedish GDP and what the growth rate would have been if only the shocks to the variable in question had hit the system.<sup>9</sup> During 2010Q2 to 2010Q4, actual Swedish GDP growth was higher than the endogenous forecast, implying that some combination of favourable shocks hit the economy during this period. As can be seen from Figure A3, the main contributing factors were euro area growth and Swedish GDP growth itself. Shocks to euro area policy uncertainty and the high yield bond spread marginally held back Swedish GDP growth.

During the period 2011Q1 to 2012Q2 actual growth was sometimes higher than the endogenous forecast and sometimes lower. During this period, shocks to euro area growth typically had a negative effect on Swedish GDP growth. The second half of this period, euro area policy uncertainty shocks also held back Swedish GPD growth in a quantitatively meaningful way. Shocks to the high yield bond spread had a marginally positive effect on Swedish GDP growth during this period.

Finally, during the period 2012Q3 to 2013Q2 Swedish GDP growth was consistently lower than the endogenous forecast. This is mainly due to weaker than expected euro area growth during this period. The high yield bond spread counteracted the effect to some extent 2012Q4 and 2013Q1.

#### 4. Conclusions

Small open economies are greatly affected by the economic developments of bigger surrounding economies. In this paper the effects of euro area shocks on Swedish GDP growth are studied, thereby providing an example of analysis of spillovers of shocks to a small open economy. It is shown that euro area shocks have had considerable effects on Swedish GDP growth. The con-

<sup>&</sup>lt;sup>8</sup> This choice of the starting point for the euro crisis is obvoiusly arbitrary but by 2010Q2, signs of problems were showing in terms of rising spreads on Greek government debt.

<sup>&</sup>lt;sup>9</sup> It can first be noted that the domestic control factors have had a very small effect on Swedish GDP growth during the time for the euro crises (as can be seen from the bottom two rows of Figure A3).

clusion is reached using impulse response functions from a Bayesian VAR model estimated on quarterly data from 1998 to 2013 and a historical decomposition made during the time for the euro crises. The new policy uncertainty index of Baker *et al.* (2013) was also shown to largely have affected Swedish GDP growth negatively during this period.

#### References

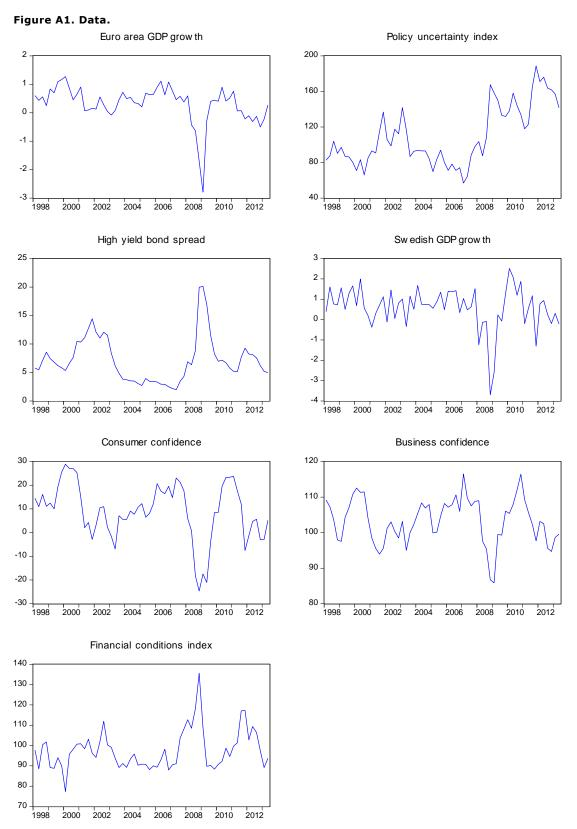
- Adolfson, M., Andersson, M. K., Lindé, J., Villani, M. and Vredin, A. (2007), "Modern Forecasting Models in Action: Improving Macro Economic Analyses at Central Banks", *International Journal of Central Banking* 3, 111–44.
- Bagliano, F. and Morana, C. (2010), "Business Cycle Comovement in the G-7: Common Shocks or Common Transmission Mechanisms?", *Applied Economics* 42, 2327-2345.
- Baker, S. R., Bloom, N. and Davis, S. J. (2013), "Measuring Economic Policy Uncertainty", Unpublished manuscript, <u>http://www.policyuncertainty.com/</u>.
- Bayoumi, T. and Swiston, A. (2009), "Foreign Entanglements: Estimating the Source and Size of Spillovers Across Industrial Countries", *IMF Staff Papers* 56, 353-383.
- Doan, T. A. (1992), RATS Users Manual, Version 4.
- Erten, B. (2012), "Macroeconomic Transmission of Eurozone Shocks to Emerging Economies", *International Economics* 131, 43-70.
- Galvão, A. B., Artis, M. and Marcellino, M. (2007), "The Transmission Mechanism in a Changing World", Journal of Applied Econometrics 22, 39-61.
- Levy Yeyati, E. and González Rozada, M. (2005), "Global Factors and Emerging Market Spreads", IDB Working Paper No. 552, Inter-American Development Bank.
- Mody, A. and Taylor, M. P. (2003), "The High-Yield Spread as a Predictor of Real Economic Activity: Evidence of a Financial Accelerator for the United States", *IMF Staff Papers* 50, 373-402.
- Österholm, P. (2010), "The Effect on the Swedish Real Economy of the Financial Crisis", Applied Financial Economics 20, 265-274.
- Österholm, P. and Zettelmeyer, J. (2008), "The Effect of External Conditions on Growth in Latin America", *IMF Staff Papers* 55, 595-623.
- Pesaran M. H., Schuermann T. and Weiner S. M. (2004), "Modeling Regional Interdependencies Using a Global Error-Correcting Macroeconometric Model", *Journal of Business and Economic Statistics* 22, 129-162.
- Villani, M. (2009), "Inference in Vector Autoregressive Models with an Informative Prior on the Steady State", *Journal of Applied Econometrics* 24, 630-650.
- Villani, M. and Warne, A. (2003), "Monetary Policy Analysis in a Small Open Economy Using Bayesian Cointegrated Structural VARs", Working Paper No. 296, European Central Bank.

## Appendix

#### Table A1. Steady-state priors for the Bayesian VAR.

Variable	Prior interval
$y_t^{ea}$	(0.50, 0.75)
$p_t^{ea}$	(95.0,105.0)
$HY_t^{ea}$	(3.0, 6.0)
$y_t$	(0.50, 0.75)
$CC_t$	(-5.0, 5.0)
$BC_t$	(95.0, 105.0)
FCI <sub>t</sub>	(95.0, 105.0)

Note: Ninety-five percent prior probability intervals for parameters determining the unconditional means. Prior distributions are all assumed to be normal. Variables are defined in equation (2).



Note: Euro area and Swedish GDP growth are measured in percent. Policy uncertainty, consumer confidence, business confidence and the financial index are all indices. The high yield bond spread is measured in percentage points.

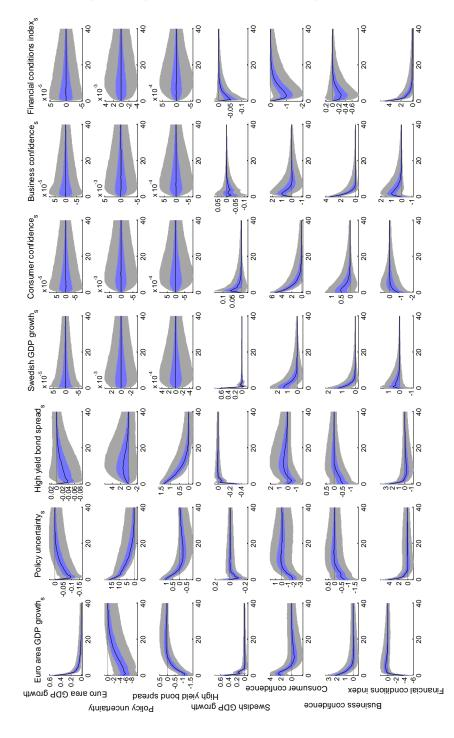


Figure A2. Impulse response functions from the Bayesian VAR-model.

Note: Shocks in columns. Black line is the median. Coloured bands are 50% and 90% confidence bands. Maximum horizon is 40 quarters.

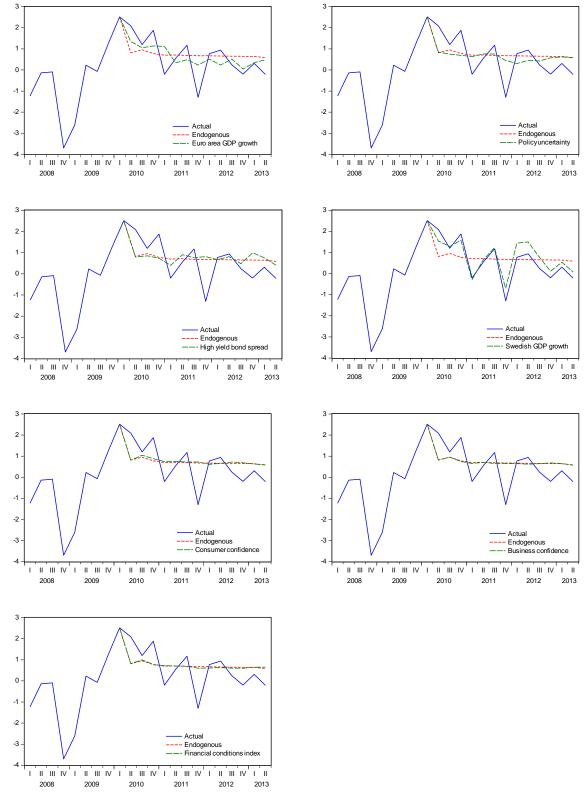


Figure A3. Euro area and domestic factors in Swedish GDP growth 2010Q2-2013Q2.

Note: Historical decomposition of Swedish GDP growth using the method of Adolfson et al. (2007).

## Titles in the Working Paper Series

106	Alek Markowski,	Strukturell utveckling av arbetskostnad och priser i	2011
	Kristian Nilsson,	den svenska ekonomin	
	Marcus Widén		
107	Forslund, Johanna,	Can we by time? Evaluation. Evaluation of the	2009
	Per Johansson, Eva	government's directed grant to remediation in Sweden	
	Samakovlis and Maria		
	Vredin Johansson		
108	Forslund, Johanna	Does Remediation Save Lives?	2009
	Eva Samakovlis, Maria	On the Cost of Cleaning Up	
	Vredin Johansson and	Arsenic-Contaminated	
	Lars Barregård	Sites in Sweden	
109	Sjöström, Magnus and	Future Waste Scenarios for Sweden on the Basis of a	2009
	Göran Östblom	CGE-model	
110	Österholm, Pär	The Effect on the Swedish Real Economy of the	2009
		Financial Crisis	
111	Forsfält, Tomas	KIMOD 2.0 Documentation of changes in the model	2009
		from January 2007 to January 2009	
112	Österholm, Pär	Improving Unemployment Rate Forecasts Using	2009
		Survey Data	
113	Österholm, Pär	Unemployment and Labour-Force	2009
		Participation in Sweden	
114	Jonsson, Thomas and	The Properties of Survey-Based	2009
	Pär Österholm	Inflation Expectations in Sweden	
115	Hjelm, Göran and	In Search of a Method for Measuring the Output Gap	2010
	Kristian Jönsson	of the Swedish Economy	
116	Vartiainen, Juhana	Interpreting Wage Bargaining Norms	2010
117	Mossfeldt, Marcus and Pär Österholm	The Persistent Labour-Market Effects of the Financial Crisis	2010
118	Östblom, Göran,	Analysing future solid waste generation – Soft linking	2010
	Maria Ljunggren	a model of waste management with a CGE-model for	
	Söderman and Magnus	Sweden	
110	Sjöström Braham Thamas	De se ancier en estable danshir e er aff fan Sand isk	2010
119	Broberg, Thomas, Per-Olov Marklund ,	Does environmental leadership pay off for Swed-ish industry? - Analyzing the effects of environ-mental	2010
	Eva Samakovlisa and	investments on efficiency	
	Henrik Hammar	investments on efficiency	
120	Gustavsson, Magnus	Labor-Force Participation Rates and the	2010
	and Pär Österholm	Informational Value of Unemployment Rates:	
		Evidence from Disaggregated US Data	
121	Jonsson, Thomas and	The Forecasting Properties of Survey-Based Wage-	2010
	Pär österholm	Growth Expectations	
123	Broberg, Thomas,	The Excess Cost of Supplementary Constraints in	2011
	Tomas Forsfält and	Climate Policy: The Case of Sweden's Energy	
	Göran Östblom	Intensity Target	

124	Patrik Baard, Henrik Carlsen, Karin Edvardsson Björnberg	Scenarios and Sustainability. A Swedish Case Study of Adaptation Tools for Local Decision-Makers	2011
	and Maria Vredin Johansson		
125	Hansson, Sven Ove, Karin Edvardsson Björnberg and Maria Vredin Johansson	Making Climate Policy Efficient Implementing a Model for Environmental Policy Efficiency	2011
126	Antipin, Jan-Erik, Farid Jimmy Boumediene and Pär Österholm	Forecasting Inflation Using Constant Gain Least Squares	2012
127	Meredith Beechey, Pär Österholm	Policy Interest Rate Expectations in Sweden: A Forecast Evaluation	2012
128	Meredith Beechey, Pär Österholm	Central Bank Forecasts of Policy Interest Rates: An Evaluation of the First Years	2013
129	Jan-Erik Antipin, Farid Jimmy Boumediene, Pär Österholm	On the Usefulness of Constant Gain Least Squares when Forecasting the Unemployment Rate	2013
130	Österholm, Pär	Survey Data and Short-Term Forecasts of Swedish GDP Growth	2013
131	Österholm, Pär	Forecasting Business Investment in the Short Term Using Survey Data	2013
132	Fromlet, Pia	Exchange Rates, Wages, and Export Price Dynamics	2013
133	Anna Krook Riekkola, Charlotte Berg, Erik O. Ahlgren and Patrik Söderholm	Challenges in Soft-Linking: The Case of EMEC and TIMES-Sweden	2013
134	Österholm, Pär, Stockhammar, Pär	The Euro Crisis and Swedish GDP Growth – A Study of Spillovers	2014

National Institute of Economic Research, Kungsgatan 12-14, Box 3116, SE-103 62 Stockholm, Sweden Phone: +46 8 453 59 00, Fax: +46 8 453 59 80, ki@konj.se, www.konj.se